
## **GEFRAN**

#### **GIB**

## SINGLE/DUAL AXIS ENTRY LEVEL TILT SENSOR (XY/Z)





#### ENTRY LEVEL tilt sensor with MEMS technology.

Space-saving solution, high performances, easy installation.

High IP protection level, resistance to shock and vibration, and high electromagnetic compatibility make this product suitable for many mobile hydraulics applications.

Developed to ensure a robust and high-performance solution for applications such as agricultural machines, construction machines, material handling equipments.

#### TECHNICAL DATA

#### Measurement range

 $\pm 10^{\circ} \pm 15^{\circ} \pm 20^{\circ} \pm 30^{\circ} \pm 45^{\circ} \pm 60^{\circ} \pm 85^{\circ}$  (single axis Z for analogue output-dual axis XY) 360° ( $\pm 180^{\circ}$ ) single axis Z only

#### Supply voltage

+5Vdc (only for 0.5..4.5Vdc output); +10...+36Vdc (see output signal for right supply voltage)

#### **Output signal**

0.5...4.5V RATIOMETRIC (supply +5Vdc); 0.5...4.5V; 0...10V; 4...20mA; CANopen

#### **Electrical connections**

AMP Superseal 6P 282108-1; cable output - PUR sheath conductors 22 AWG Ø 4.4 (single) - Ø 5.5 (redundant); cable output + M12 5 pin male overprinted connector

#### Resolution

 $0.05^{\circ}$  (±10° to ±20°);  $0.05^{\circ}$ (±30°);  $0.1^{\circ}$ (±45°);  $0.1^{\circ}$ (±60°);  $0.1^{\circ}$ (±85°);  $0.1^{\circ}$ (±180°) analog output;  $0.05^{\circ}$  CANopen output

#### Linearity

 $< \pm 0.5\%$  FS ( $\pm 10^{\circ}$  to  $\pm 60^{\circ}$ ;  $\pm 180^{\circ}$ );  $< \pm 0.5\%$  FS ( $\pm 85^{\circ}$ )

#### Working and coefficient temperature

-40°C ... +85°C thermal drift < 0.01°/°C in the range (T=-10°C..+60°C)

#### **Vibrations**

20g tra 10 Hz ... 2000 Hz IEC 60068-2-6

#### **Shock**

Impulsive on 3 axes; 50g 11 ms IEC 60068-2-27

#### Electromagnetic compatibility

2014/30/EU Electromagnetic Compatibility (EMC)

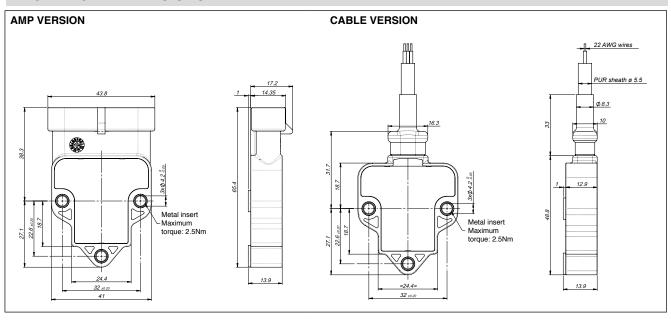
#### IP protection level

IP67 - IPX9K with female mating connector mounted AMP282090-1 (GIB-A version); IP68 (GIB-F cable-PUR sheath version); IP67 (GIB-F cable+M12 connector version)

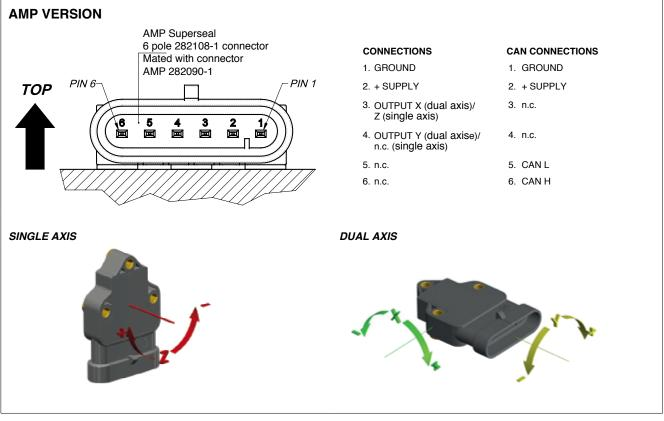
#### Housing material

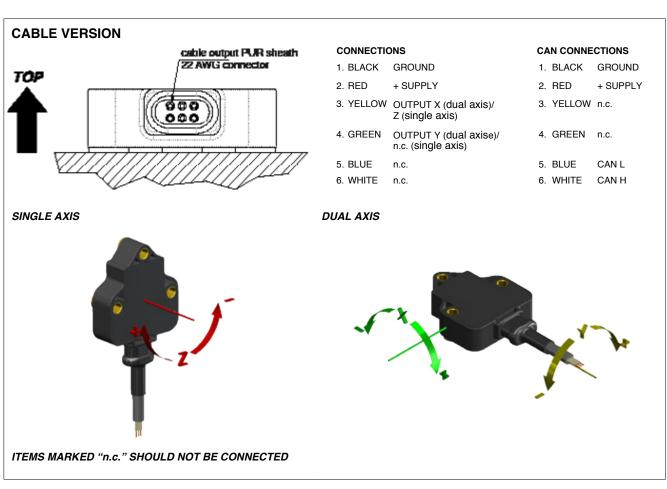
PBT

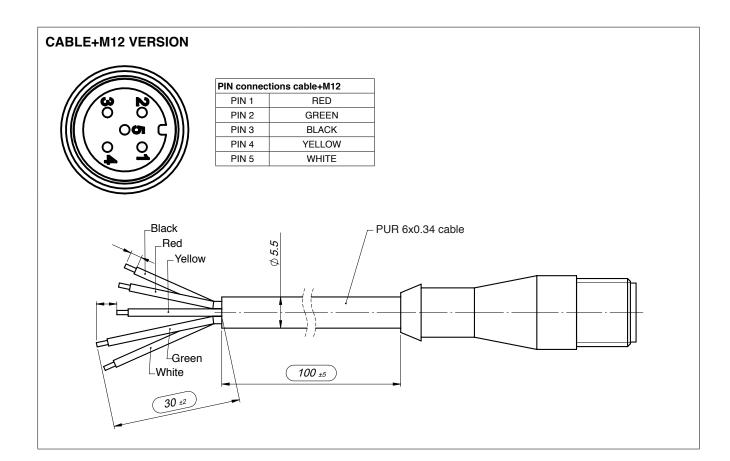
#### **MECHANICAL DIMENSIONS**



## **ELECTRICAL CONNECTIONS**





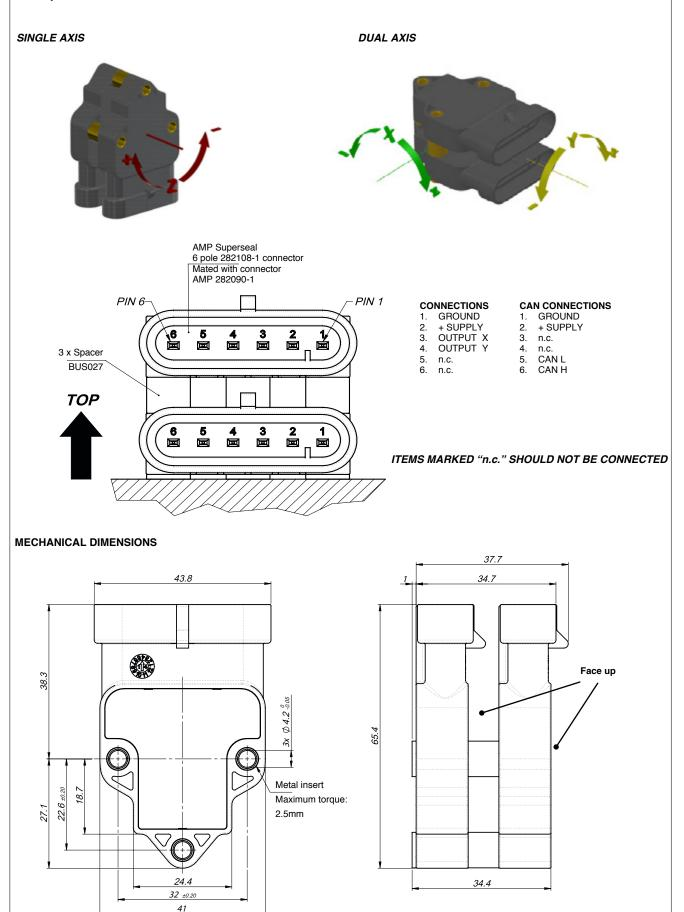


#### **FULL REDUNDANT VERSION**

Gefran GIB tilt sensor is designed to be double mounted with specific spacers (BUS027) in order to have a full redundant space-saving version.


Please pay attention how to install the two GIB sensors: please position them both always face up or both face down.

#### Example of AMP FULL REDUNDANT VERSION



## **AUTOZERO FUNCTION (additional function)**

available for analog versions in GIB-XY configuration (dual axis)



To activate the Autozero function make sure that:

- sensor is powered
- fixing surface is free of dust or grease
- sensor is fixed on the horizontal plane with suitable screws



#### **ATTENTION!**

The Autozero function can be defined **within a maximum range of +/- 4.5°** from the original zero position (factory set).

Hold the **magnetic pen** ① (accessory to order-PKIT312) to the **ZERO POINT** ② **ZERO** indicated on the product label ②.

Hold the position for at least 3-5 seconds so that the operation is successful.

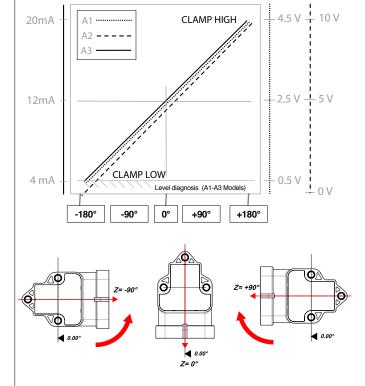




#### **FUNCTIONS: SENSOR OUTPUT GRAPH**

## **DUAL AXIS TILT SENSOR (XY) - X AXIS DUAL AXIS TILT SENSOR (XY) - Y AXIS** 20mA **CLAMP HIGH** 20mA **CLAMP HIGH** 12mA 12mA CLAMP LOW CLAMP LOW 4 mA Level diagnosis (A1-A3 Models) Level diagnosis (A1-A3 Models) 0° +45° -45° 0° +45°

#### SINGLE AXIS TILT SENSOR (±180°) - Z AXIS



#### **LOAD CONDITIONS**

- +0.5Vdc...+4.5 Vdc output with power +10...36Vdc and +0..10Vdc output with power +11..36Vdc: it is recommended a load resistance > 100 K $\Omega$
- +0.5Vdc...+4.5 Vdc output with power +5 Vdc: it is recommended a load resistance > 10 K $\Omega$
- +4...20 mA output with power < 15Vdc up to 10Vdc: the maximum load resistance is admissible  $200\Omega$
- +4...20 mA output with power > 15Vdc up to 36Vdc: the maximum load resistance is admissible  $500\Omega$

#### **ORDERING CODE**

## GIB - SINGLE/DUAL AXIS ENTRY LEVEL TILT SENSOR (XY/360°)

ELECTRICAL CONNECTIONS	
AMP Superseal 6P connector output	Α
Cable output (specify cable length)	F

AXIS TYP	
Dual axis (XY axis)	0
Single axis (Z axis)	V

MEASURING RANGI	
measuring range (indicate) ±10° ±15° ±20° ±30° ±45° ±60° ±85° (single axis Z for analogue output-dual axis XY); 360° (±180°) for single Z axis only	ххх

MEASURING RANGE (NOT avail	able)
(redundant option NOT available)	000

SUPPLY VOLTAGE	
+5Vdc (only for A1 output)	L
+10+36Vdc (see output signal for right supply voltage)	н

OUTPUT TYPE	
+0.5+4.5Vdc output (available with supply L = ratiometric output and with supply H = 0.54.5V output)	<b>A</b> 1
0+10Vdc output (powered at +11+36Vdc)	A2
420mA output (powered at +10+36Vdc)	А3
CANopen output (powered at +10+36Vdc)	C1

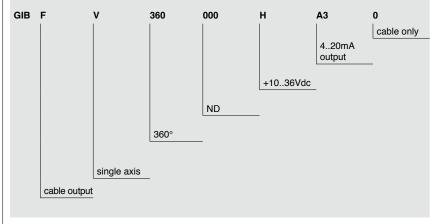
ſ	CABLE	
	Cable without connector (always "0" in case of GIB-A version)	0
	Cable (100mm) + M12 5 pin male overprinted connector	1

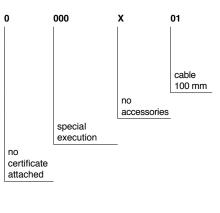
# CERTIFICATE 0 No certificate attached L Linearity curve to be attached

ACC	ACCESSORIES	
X	No accessories	
Y	Magnetic pen (PKIT312)	
Α	3x spacers for redundant version (BUS027)	

CAB	CABLE LENGTH	
01	cable 100 mm	
02	cable 200 mm	
05	cable 500 mm	
10	cable 1 m	
20	cable 2 m	
	other lengths on request	

#### EXAMPLE OF DESCRIPTION: GIBFV360000HA30 0000X01





GEFRAN spa reserves the right to make any kind of design or functional modification at any moment without prior notice



**GEFRAN** spa

via Sebina, 74 25050 PROVAGLIO D'ISEO (BS) - ITALIA tel. 0309888.1 - fax. 0309839063 Internet: http://www.gefran.com